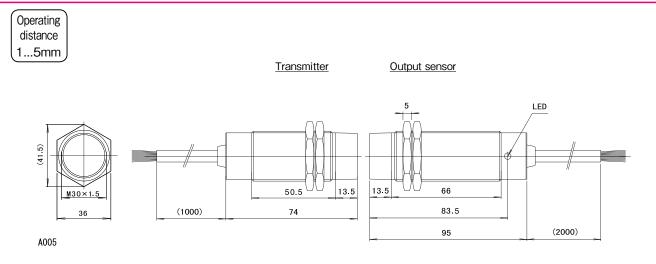
Remote Sensor System Switch Signal

DC 2-wire Detector / Regular type 15 signal tarnsmission



for max. 15 sensors / Size : M30



Wiring C011/P.118

| Transmitter | | Output sensor | | |
|------------------------|--|------------------------|--|--|
| Type Code DC 2-wire | RPT15-3005D-PU-01 | Typ NPN | RPE15-3000N-PU-02 | |
| | | Code PNP | RPE15-3000P-PU-02 | |
| Drive voltage | 12V ± 1.5V DC | Operational voltage | 24V DC +10 -20% (incl. ripple) | |
| Drive current | 5mA per sensor | Current consumption | | |
| No. of input signal | 15 | No. of output signal | 15 +1 (InZone) | |
| Operating distance | 15mm | Load current | max.50mA per output | |
| Center offset | ± 2.5mm | Frequency of operation | 20Hz | |
| Drive current | 5mA | LED | InZone | |
| Operating temperature | 0+50°C | Operating temperature | | |
| Protection class | IP67 | Protection class | IP67 | |
| Cable | PUR / Ø8.6, 2x0.5mm ² +16x0.18mm ² | Cable | PUR / Ø8.6 , 2x0.5mm ² +16x0.18mm ² | |
| Material Housing | Nickel plated brass | Material Housing | Nickel plated brass | |
| Active face | Nylon 12 | Active face | Nylon 12 | |
| Weight | Body 170 g + Cable 105 g x 1 m | Weight | Body 200 g + Cable 105 g x 2 m | |
| Code | RPT15-TF3005D-PU-01 | Anti-weld slag NPN | | |
| | | Code PNP | RPE15-TF3000P-PU-02 | |
| | Housing:Fluorinated resin coated/Active face:Fluorinated resin | Material | Housing:Fluorinated resin coated/Active face:Fluorinated resin | |

Applicable sensor

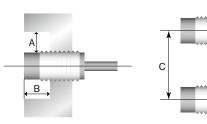
| Supply voltage | 12V DC | Please use a sensor which works definitely in the condition described on left. | |
|---------------------|--------|--|--|
| Current consumption | | | |
| Residual voltage | ≤ 3.5V | | |
| Load current | ≤ 5mA | | |

Installation notes

In order to avoid influence of surrounding metal, or to avoid mutual influence between parallel-mounted Transmitters or Output sensors, keep the minimum distances as described below.

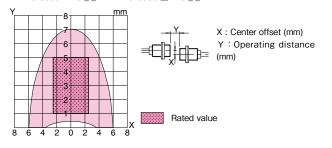
Surrounding metal

Parallel installation



| Type Code | A(mm) | B(mm) | C(mm) |
|------------------|-------|-------|-------|
| RPT15-3005D-PU | 30 | 20 | 200 |
| RPE15-3000 🗌 -PU | | | |

Typical Transmitting Diagram (Supply voltage at 24V/non-flush mount) RPT15-3005D-PU-__ / RPE15-3000 -PU-__



58 B&PLUS.